

Protect the performance of your system with MYclean.

Quality and efficiency are fundamental for MP Filtri:
this exclusive new filter element possesses polygon shape geometry and specific seal that ensures only original spare parts can be used - ensuring correct operation and higher system reliability.





Protects the machine from improper use of non-original products.

due to the use of originals filter elements.

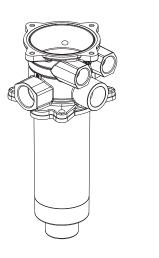
Safety of constant quality protection & reliability

With exclusive filter element you are sure that only MP Filtri filter elements can be used, ensuring the best cleaning level of the oil

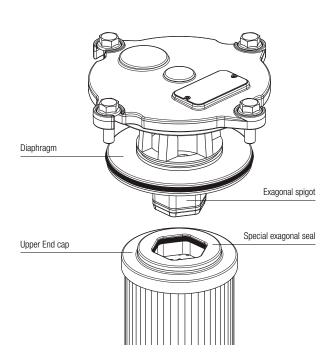
The are

The products identified as MRSX are protected by:

- Italian Patent n° 102014902261205
- Canadian Patent n° 2,937,258
- European Patent nº 16181725.9
- US Patent n° 15/224,337









MRSX series

Maximum working pressure up to 1 MPa (10 bar) - Flow rate up to 250 l/min



Description Technical data

Return / Suction filter

Tank mounted

Maximum working pressure up to 1 MPa (10 bar) Flow rate up to 250 l/min

MRSX is a range of suction/return filters for hydraulic systems with two or more circuits (both open and closed loops). They are able to provide pressurized oil cleaned by fine filtration to the feed pump of the hydrostatic systems.

They are directly fixed to the reservoir, in immersed or semi-immersed position.

The filter output must be always immersed into the fluid to avoid aeration or foam generation into the reservoir.

Available features:

- Female threaded return connections up to 1 1/4", for a maximum return flow rate of 250 l/min
- Multiple connections, to connect several return and suction lines
- Fine filtration rating, to get a good cleanliness level into the reservoir
- Bypass valve to the tank, to relieve excessive pressure drop across the filter media when the return flow is enough higher than the suction flow
- Bypass valve to the suction line with additional suction filter element, to relieve excessive pressure drop across the filter media when the return flow is not enough higher than the suction flow
- De-pressurization valve, to reduce the pressure inside the filter during the maintenance operations
- Anti-cavitation valve with additional suction filter element, to ensure fluid to the feed pump of the hydrostatic systems during cold starts or initial filling
- O-ring or Flat Seal to suit a variety of reservoir surfaces
- Reservoir side mounting, to save space in the machines
- Visual, electrical and electronic clogging indicators
- MYclean interface connection, to protect the product against non-original spare parts
- External protective wrap, to optimize the flow through the element and to save the element efficiency against non-proper handling

Common applications:

Mobile machines with hydrostatic systems on board (i.e. skid steer loaders, telehandlers, dumpers, road sweepers)

Filter housing materials

- Head: Aluminium

- Cover

Polyamide: MRSX 116 Aluminium: MRSX 165-166

- Bowl: Polyamide

Δp element type

- RSX: 10 bar
- Oil flow from exterior to interior.

Seals

- Standard NBR series A
- Optional FPM series V

Temperature

From -25 °C to +110 °C

FILTER ASSEMBLY SIZING

Flow rates [I/min]

Filter series	Length	A10 A16 A25	
MRSX 116	1	74 82 87	
	2	108 113 124	
MRSX 165 - 166	1	155 166 178	
	2	187 196 200	
	3	201 205 217	

Maximum flow rate for a complete return/suction filter with a pressure drop $\Delta p = 1$ bar.

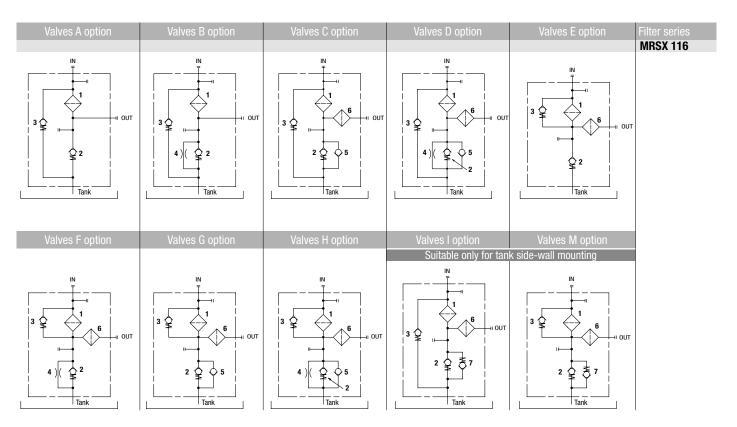
The reference fluid has a kinematic viscosity of 30 mm²/s (cSt) and a density of 0.86 kg/dm³.

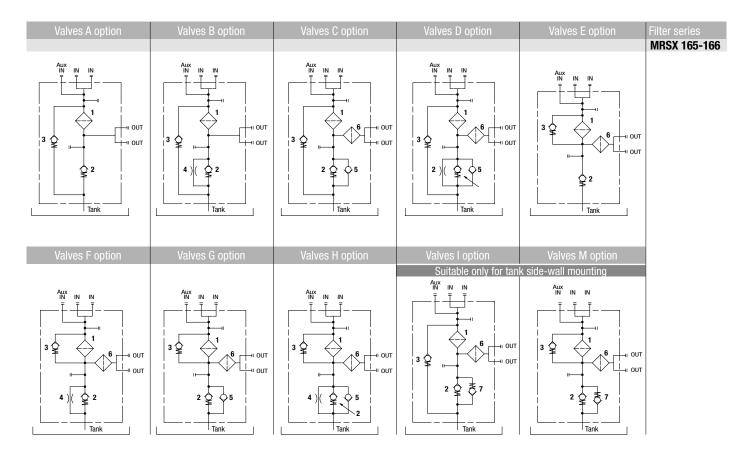
For different pressure drop or fluid viscosity we recommend to use our selection software available on www.mpfiltri.com.

You can also calculate the right size using the formulas present on the FILTER SIZING paragraph at the beginning of the full catalogue or at the beginning of the filter family brochure. Please, contact our Sales Department for further additional information.



Hydraulic symbols





LEGEND

- 1 Filter element
- 2 Back-Pressure valve: opening pressure 0.5 bar $\pm 10\%$
- 3 Bypass valve: opening pressure 2.5 bar $\pm 10\%$
- 4 Depressurization valve

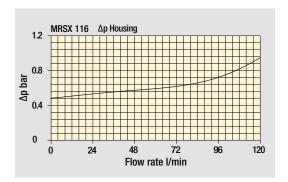
- 5 Anti-Cavitation valve 6 Safety filter element (wire mesh 60 μ m)
- 7 Anti-Cavitation valve / Anti-Emptying valve

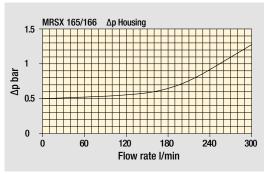


MRSX GENERAL INFORMATION

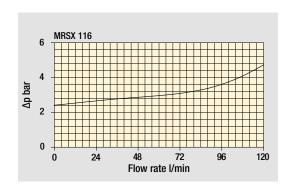
Pressure drop

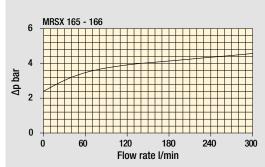
Filter housings Δp pressure drop





Bypass valve pressure drop





The curves are plotted using mineral oil with density of 0.86 kg/dm^3 in compliance with ISO 3968. Δp varies proportionally with density.

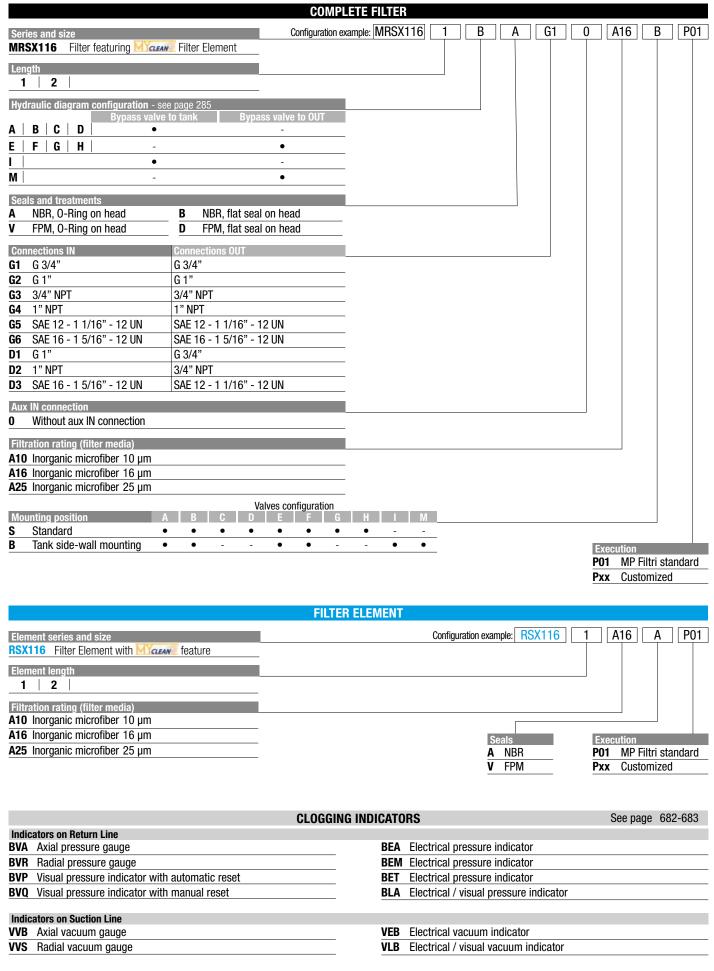
Weights [kg] and volumes [dm³]

Filter series	Weights [kg]				Volumes [dm³]					
	Length					Length				
MRSX 116		1.30	1.40	-			0.80	1.00	-	
MRSX 165		3.40	3.80	4.10			2.00	2.60	3.00	
MRSX 166		3.40	3.80	4.10			2.00	2.60	3.00	

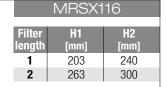
GENERAL INFORMATION MRSX



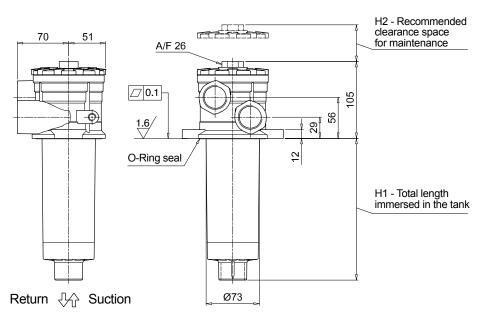
Designation & Ordering code

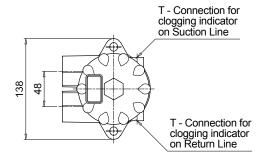


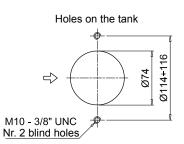
Dimensions

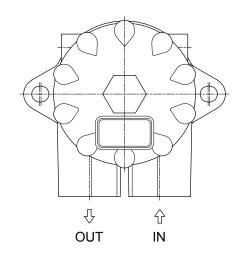


Connections	Т
G1 - G2	G 1/8"
G3 - G4	1/8" NPT
G5 - G6	1/8" NPT
D1	G 1/8"
D2 - D3	1/8" NPT

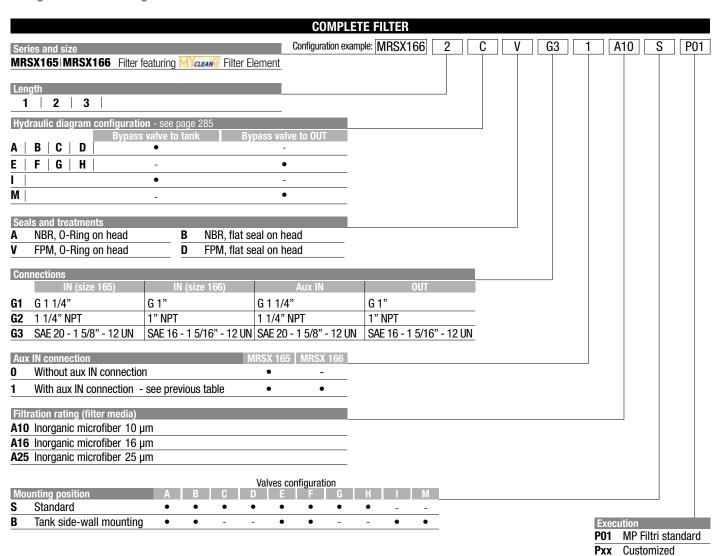









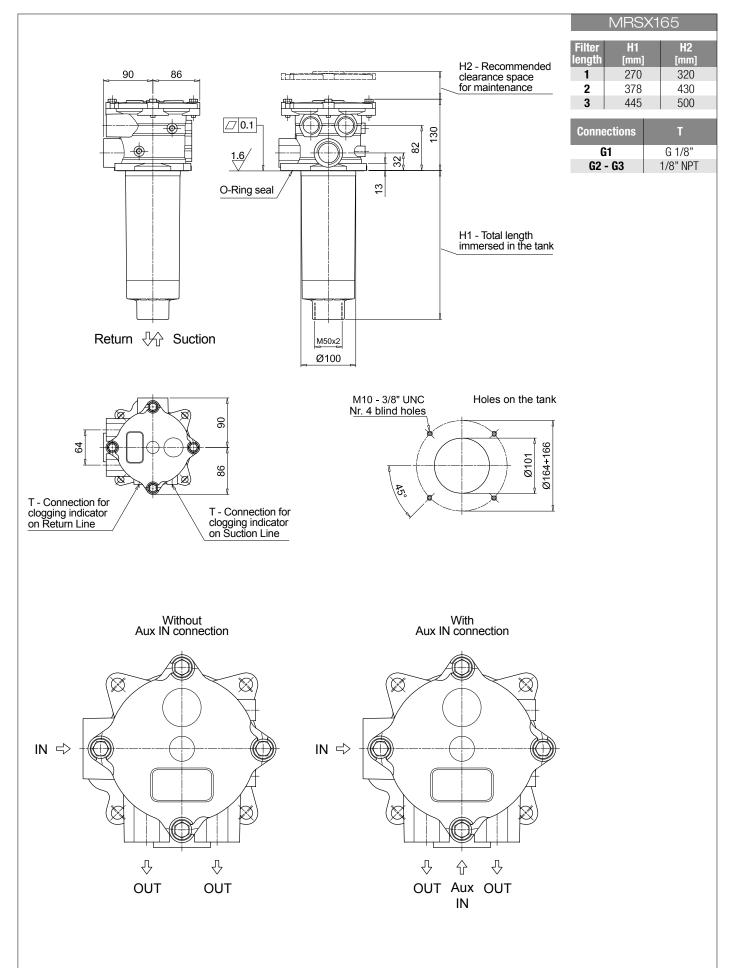
Designation & Ordering code



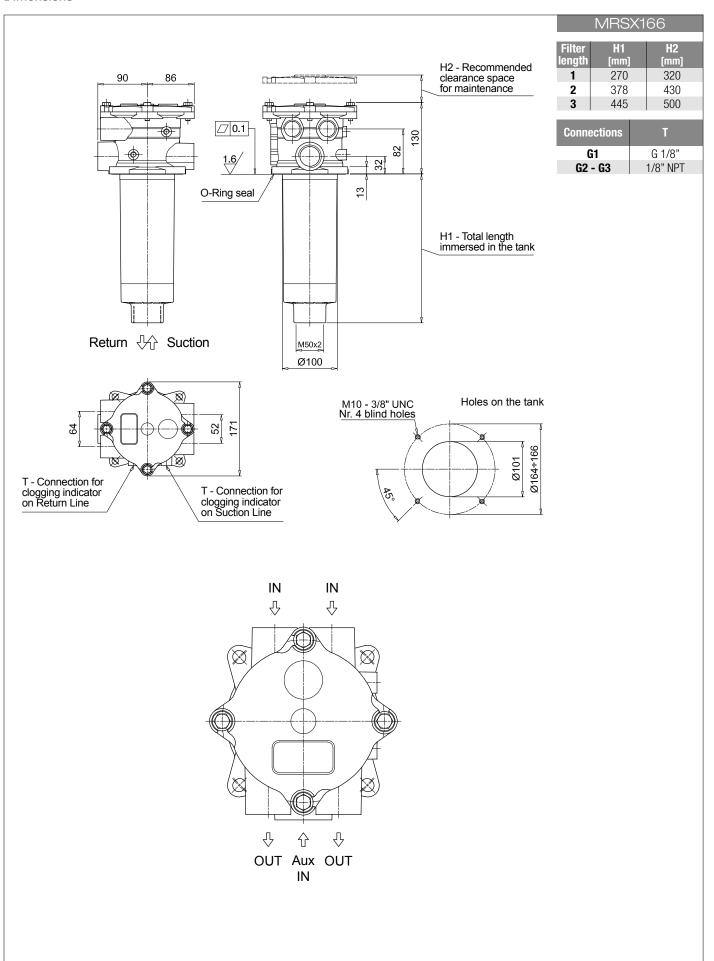


	CLOGGING INDICATORS						
Indic	Indicators on Return Line						
BVA	Axial pressure gauge	BEA	Electrical pressure indicator				
BVR	Radial pressure gauge	BEM	Electrical pressure indicator				
BVP	Visual pressure indicator with automatic reset	BET	Electrical pressure indicator				
BVQ	Visual pressure indicator with manual reset	BLA	Electrical / visual pressure indicator				
Indic	ators on Suction Line						
VVB	Axial vacuum gauge	VEB	Electrical vacuum indicator				
VVS	Radial vacuum gauge	VLB	Electrical / visual vacuum indicator				

Dimensions



Dimensions

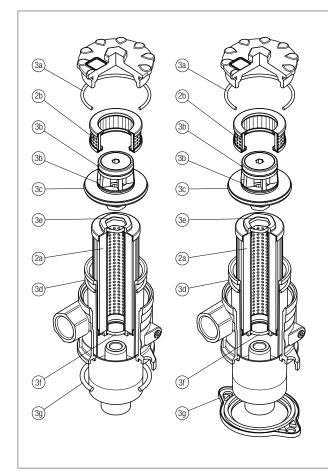


(276)

SPARE PARTS MRSX

Order number for spare parts

MRSX 116



			0-RING	SEAL .	FLAT SEAL		
Q.ty: 1 pc. Q.ty: 1 pc.		Q.ty:	1 pc.	Q.ty: 1 pc.			
Item:	2a	2b		(3a ÷ 3g)		3 (3a ÷ 3g)	
Filter series	Filter element	Safety filter element	Seal Kit co NBR	de number FPM	Seal Kit co NBR	de number FPM	
MRSX 116	See order table	S116M60P01	02050617	02050619	02050618	02050620	

