



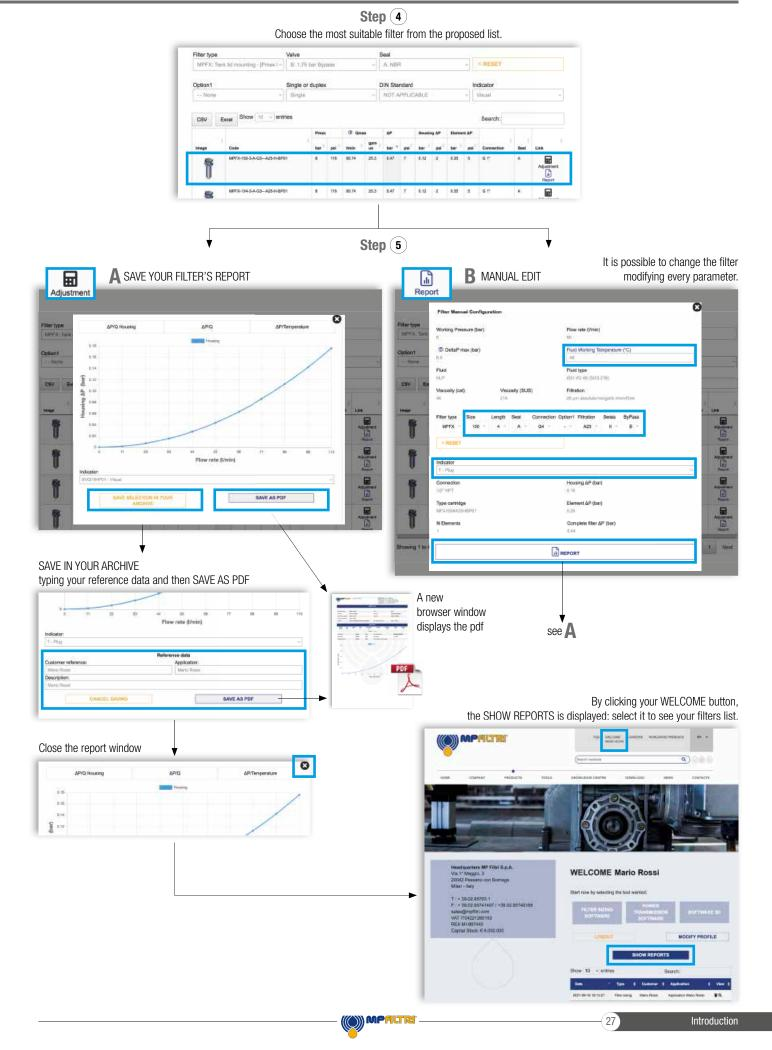
Maximum working pressure up to 100 Mpa (1000 bar) - Flow rate up to 10 l/min





TYPICAL FILTER SIZING Selection Software





FZX general information

Description

Technical data



In-line

Maximum working pressure up to 100 Mpa (1000 bar) Flow rate up to 10 l/min

FZX is a range of stainless steel high pressure filter for protection of sensitive components in high pressure hydraulic systems placed in difficult environmental conditions.

They are directly connected to the lines of the system through the hydraulic fittings.

Available features:

- 1/2" female threaded connections, for a maximum flow rate of 10 l/min
- Fine filtration rating, to get a good cleanliness level into the system
- High collapse filter element "H", for use with filters not provided with bypass valve
- High collapse filter element "U", for use with aggressive fluids
- Visual, electrical and electronic differential clogging indicators

Common applications:

- Off-shore equipment
- Water filtration systems
- Systems with strong or corrosive environmental conditions

- Systems with corrosive fluids

Filter housing materials

- Head: AISI 316L
- Housing: AISI 316L
- Bypass valve: AISI 316L

Seals

- Standard NBR series A (-25 °C to +110 °C)
- Optional FPM series V (-20 °C to +120 °C)
- Optional MFQ
- series F (-50 °C to +120 °C)

Bypass valve Opening pressure 6 bar ±10%

Temperature From -50 °C to +120 °C

Note FZX filters are provided for vertical mounting

∆p element type

Fluid flow through the filter element from OUT to IN Microfibre filter elements - series H: 210 bar.

Element series "H":

- End cap: Tinned steel
- Core tube: Tinned steel
- External support: Wire mesh Epox painted
- Internal support: Wire mesh Stainless steel
- Media/Support/Pre-filter: Microfibre/Syntetic

Stainless Steel Microfibre filter elements series U: 210 bar.

- Element series "U":
- Element series U :
- End cap: Stainless steel
- Core tube: Stainless steel
- External support: Stainless steel
 Internal support: Stainless steel
- Media/Support/Pre-filter: Microfibre/Syntetic

Weights [kg] and volumes [dm³]

Filter series	Weights [kg]				Volumes [dm ³]					
L	Length					Length				4
FZX 011		-	-	6.5	-		-	-	0.15	-

GENERAL INFORMATION FZX

FILTER ASSEMBLY SIZING

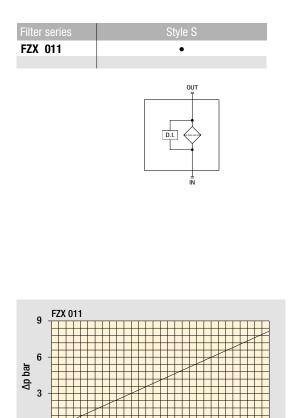
Flow rates [l/min]

		Filter element design - H-U Series				
Filter series	Length	A03 A06	A10 A1	l6 A25		
FZX 011	3	1.57 1.63	1.73 1.7	74 1.77		

Maximum flow rate for a complete stainless steel high pressure filter with a pressure drop $\Delta p = 1.5$ bar. The reference fluid has a kinematic viscosity of 30 mm²/s (cSt) and a density of 0.86 kg/dm³.

For different pressure drop or fluid viscosity we recommend to use our selection software available on www.mpfiltri.com.

You can also calculate the right size using the formulas present on the FILTER SIZING paragraph at the beginning of the full catalogue or at the beginning of the filter family brochure. Please, contact our Sales Department for further additional information.



6

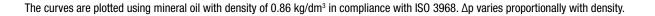
Flow rate I/min

0

2

Hydraulic symbols

Pressure drop Filter housings ∆p pressure drop



10

8





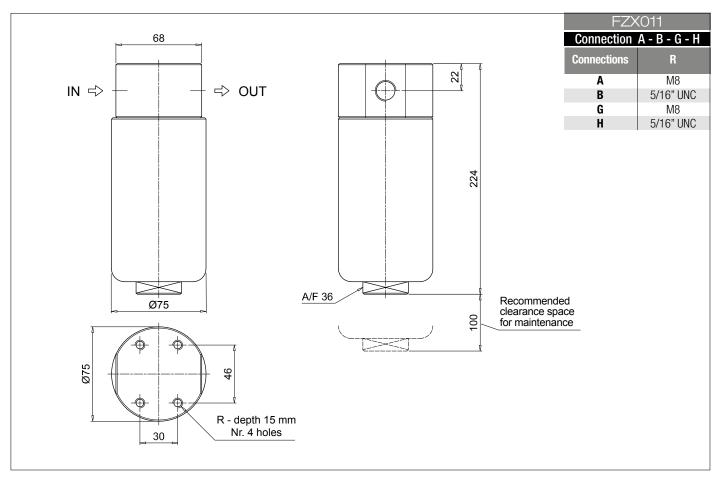
Designation & Ordering code

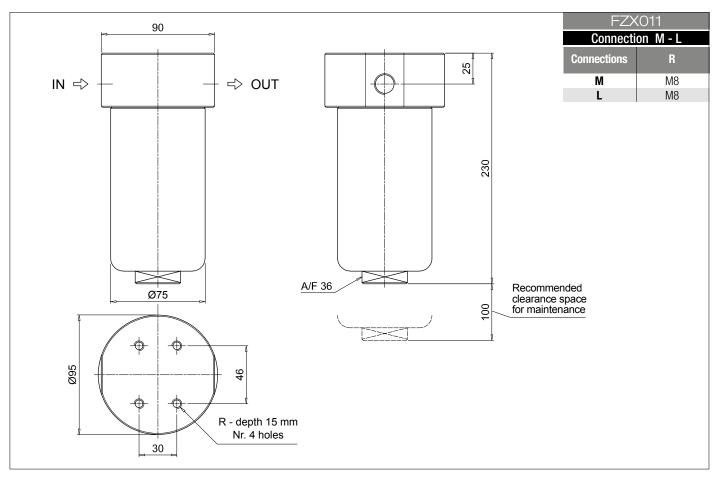
		COMPLETE	FILTER							
Filte	r series and size	Configuration example:	FZX011	3	S	V	B	1 A	.03	U P01
FZX										
Filhe										
Fintel 3	r length									
	iss valve									
S	Without bypass									
Seal										
<u>A</u>	NBR									
V	FPM									
F	MFQ									
Conr	nections									
	700 bar									
<u>A</u>	G 1/4"									
B	1/4" NPT									
G	G 1/2"									
H	1/2" NPT"									
м	Autoclave 1000 bar 9/16" - 18 UNF									
	3/4" - 14 NPS									
-										
Conr	nection for differential indicators									
1	Without connection									
	ation rating (filter media)									
A03	Inorganic microfiber 3 µm									
A06	Inorganic microfiber 6 µm									
A10	Inorganic microfiber 10 μm									
A16 A25	Inorganic microfiber 16 μm Inorganic microfiber 25 μm									
AZO										
	ent Δp							Exec	ution	
H	210 bar							P01	MP Filt	ri standard
U	210 bar, stainless steel filter element							Рхх	Custon	nized

	FILTER ELEMENT
Element series and size HP011	Example: HP011 3 A03 V U P01
Element length 3	
Filtration rating (filter media)	
A03 Inorganic microfiber 3 μm A06 Inorganic microfiber 6 μm	
A10 Inorganic microfiber 10 µm	
A16 Inorganic microfiber 16 µm	
A25 Inorganic microfiber 25 µm	
Seals	
A NBR	
V FPM	
F MFQ	
Element Δp	
H 210 bar	Execution
U 210 bar, stainless steel filter element	P01 MP Filtri standard
	Pxx Customized

FZX011 FZX

Dimensions



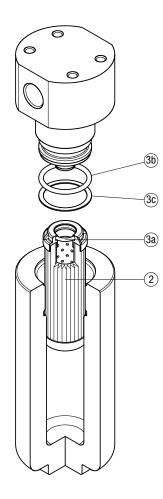






Order number for spare parts

FZX 011



Item:	Q.ty: 1 pc.		1 pc. 3 (3a ÷ 3c)				
Filter series	Filter element	Seal Kit code number NBR FPM					
FZX 011	See order table	02050643	02050644				

